
WMC-603B-RF

Shoebox wallmount chassis with 3 drive bays and 6-slot backplane for SBC Board, supports PS2 Power supply



Introduction

The WMC-603B-RF is rugged 6-slot "Shoebox" type Industrial Chassis. Designed for the harshest of environments, the WMC-603B-RF is constructed of heavy-duty steel and is outfitted with a hold down bar to stabilize the SBC when used in an application with a substantial amount of shock and/or vibration. With drive bay space for (1) 5.25" ODD and (1) 3.5" HDD drives as well as a 12cm ball-bearing fan with removable air filter, the WMC-603B-RF has all the features necessary to provide the perfect chassis solution for a number of industrial computing applications.

Features

Heavy-duty steel construction shoebox chassis

ADVANCED INDUSTRIAL CO.

- Can be mounted horizontally or vertically
- (1) 5.25" and (1) 3.5" ext. drive bays internal drive bay
- (1) 12cm ball-bearing fan with replaceable air filter
- Hold-down bar with clamps
- Supports PS2 single power supply

WMC-603B-RF

Construction

• Heavy-duty Steel

Color

Black

Board Support

• Full or Half-size Single Board Computer

Drive bay

- (1) 5.25" external drive bays
- (1) 3.5" external drive bay

Expansion

- BP-0604P: (2) PICMG 1.0, (1) ISA and (4) PCI slots
- BPE-0603P: (1) PICMG 1.3, (3) PCI, (1) PCIe x4 and (1) PCIe x16 slots

Front Port

• (2) USB 2.0 connectors

Switch

• Power On/Off, and Reset

Indicator

Power On/Off, and HDD activity LEDs

Cooling System

 (1) 12cm ball-bearing fan with replaceable air filter

ADVANCED INDUSTRIAL

Power Supply

• PS2 ATX Power supply

Operation Temperature

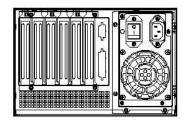
- 0~55 °C
- Dimension
- 260mm (W) x 172mm (H) x 470.4mm (D)

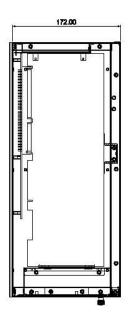
Ordering Information

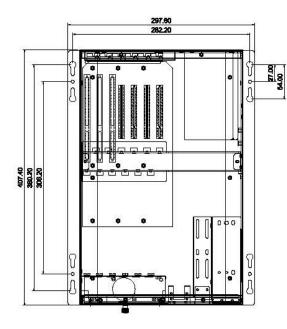
WMC-603B-RF	6-slot Wallmount chassis for
	SBC, with (1) 5.25" and (1) 3.5"
	drive bays
WMC-603B-RF-	6-slot Wallmount chassis for
0604P	SBC, with BP-0604P backplane
WMC-603B-RF-	WMC-603B-RF-0604P chassis,
0604P-400W	with 400W PS2 ATX Power
	supply
WMC-603B-RF-	WMC-603B-RF-0604P chassis,
0604P-600W	with 600W PS2 ATX Power
	supply
WMC-603B-RF-	8-slot Wallmount chassis for
0603P	SBC, with BPE-0603P backplane
WMC-603B-RF-	WMC-603B-RF-0603P chassis,
0603P-600W	with 600W PS2 ATX Power
	supply

WMC-603B-RF

Mechanical Drawing



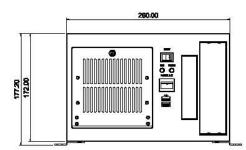






ADVANCED INDUSTRIAL COMPUTER SYSTEMS

R



16F-8 No.77, Sec. 1,Shin Tai Wu Rd, 221 Hsi Chi, Taipei Hsien, Taiwan T +886-2-2698-3391 F +886-2-2698-3291

Sales: <u>sales@aicsys.com</u> Technical support: <u>support@aicsys.com</u>